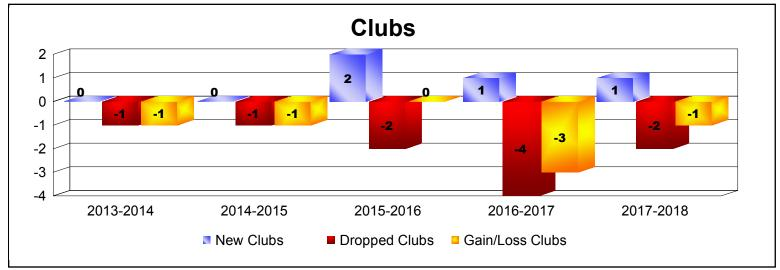
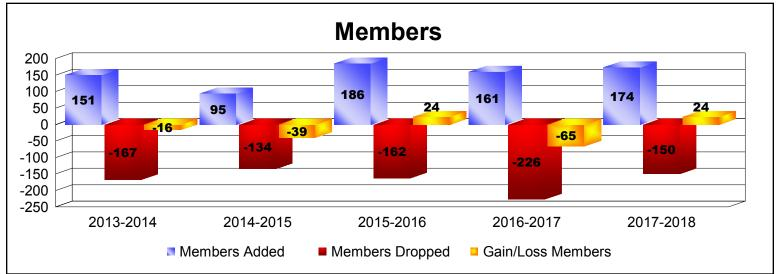
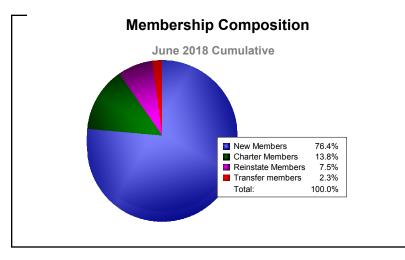
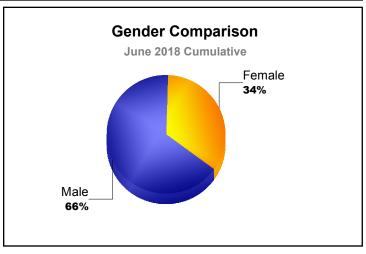
District U 1 QUEBEC As of June 2018 Cumulative

Year	New Clubs	Dropped Clubs	Gain/ Loss Clubs	New Members	Charter Members	Reinstate Members	Transfer Members	Total Member Added	Total Members Dropped	Gain/ Loss Members
2013-2014	0	-1	-1	137	0	10	4	151	-167	-16
2014-2015	0	-1	-1	84	4	7	0	95	-134	-39
2015-2016	2	-2	0	77	76	22	11	186	-162	24
2016-2017	1	-4	-3	104	39	7	11	161	-226	-65
2017-2018	1	-2	-1	133	24	13	4	174	-150	24
Average	1	-2	-1	107	29	12	6	153	-168	-14





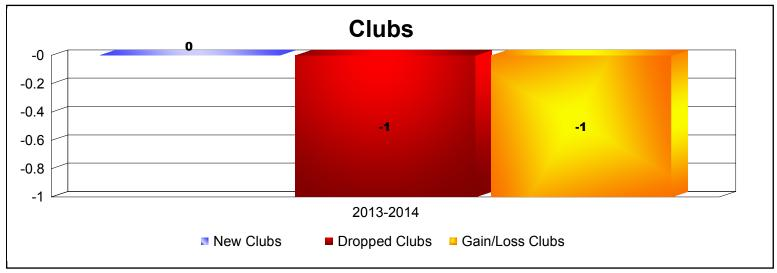


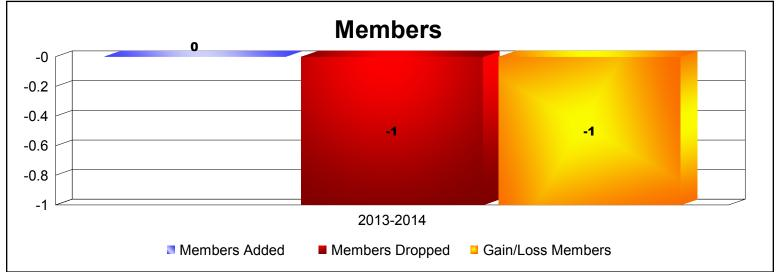


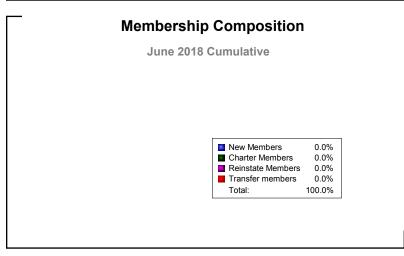
MBR0065 Page 1 of 2 8/27/2018 9:21:39AM

District U 1 ONTARIO As of June 2018 Cumulative

Year	New Clubs	Dropped Clubs	Gain/ Loss Clubs	New Members	Charter Members	Reinstate Members	Transfer Members	Total Member Added	Total Members Dropped	Gain/ Loss Members
2013-2014	0	-1	-1	0	0	0	0	0	-1	-1
Average	0	-1	-1	0	0	0	0	0	-1	-1









MBR0065 Page 2 of 2 8/27/2018 9:21:39AM